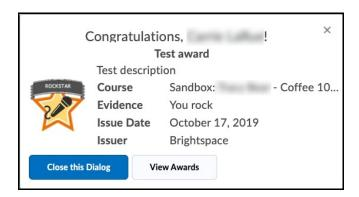
## When You Have Earned an Award in Your Course

Last Modified on 03/21/2023 12:30 pm CDT

You may receive an award from your professor based on various criteria the professor has set for that award.

• When the award is presented, a notification will pop up at the bottom of your homepage screen.



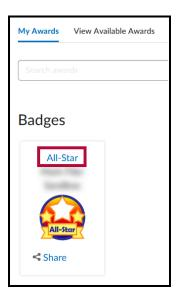
• You will also get an email indicating that you have received an award.

## **Viewing Awards you have Received**

1. Click **Collaboration** on the navbar and choose **Awards**.



2. You will see a list of all the awards you have earned. Click the [Award Name] to view details of an Award.



## **Sharing an Award**

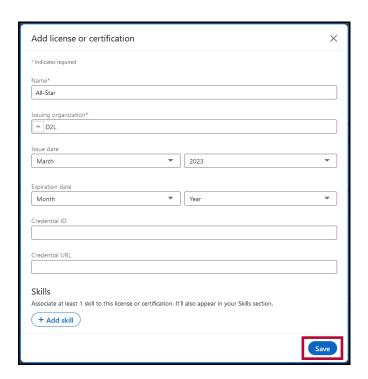
You can Share Awards you have received on an external website. Currently, you can share Awards or Linkedin

(https://www.linkedin.com) to add them to your Linkedin profile if you have a Linkedin account.

1. Clicking [Share] will open the Share My Award page. Click [Share to Linkedin]. You will see a confirmation page detailing the information which will be shared with Linkedin. Click [Share to Linkedin] again to share the Award to Linkedin.



2. Linkedin will open in a new tab. Once you have logged into your LinkedIn account, you will be taken to an **Add license or certification** page. On this page, click **[Save]** to add the Award to your Linkedin profile.



3. The Award will now appear on your Linkedin profile underLicenses & Certifications.

